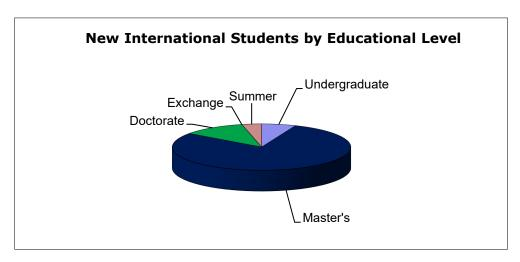
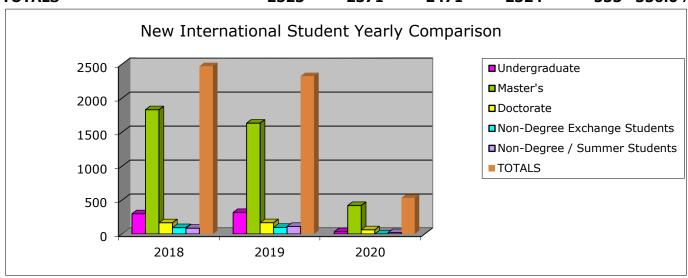
New International Students S	ummer and F	all 2020
Undergraduate	33	6.2%
Master's	420	78.8%
Doctorate	61	11.4%
Exchange	0	0.0%
Non-Degree/Summer	19	3.6%
Total	533	100.0%



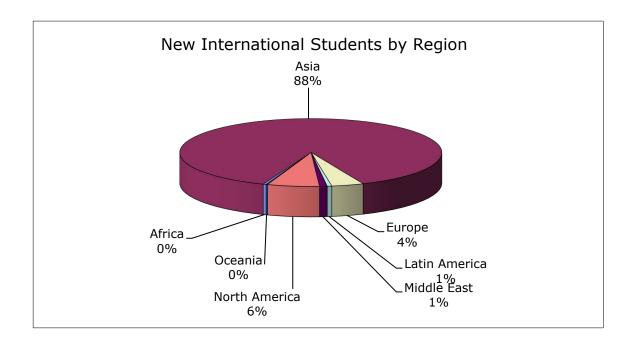
New International Student Comparison by Year

	2016	2017	2018	2019	2020	Change
Undergraduate	295	315	298	317	33	-860.6%
Master's	1679	1690	1830	1633	420	-288.8%
Doctorate	167	197	165	166	61	-172.1%
Non-Degree Exchange Students	124	102	93	97	0	
Non-Degree / Summer Students	58	67	85	111	19	-484.2%
TOTALS	2323	2371	2471	2324	533	-336.0%



New International Students by Region

					Non- Degree/	
	Undergrad	Master's	Doctorate	Exchange	Summer	Total
Africa		1	1			2
Asia	23	383	49		12	467
Europe	3	10	6		2	21
Latin America		2	1			3
Middle East	2	1	2			5
North America	5	22	2		5	34
Oceania		1				1
Total	33	420	61	0	19	<i>533</i>



Primary Sources of Funding

	Ugrad	Master's	Doctorate	Exchange	Non- Degree/ Summer	Total
Current/Future Employer		1				1
Home Govt or University	2	1				3
Personal & Family Funds	30	405	7		18	460
Private Sponsor	1	7	54		1	63
U.S. College or University		6				6
Totals	<i>33</i>	420	61	0	19	<i>533</i>

New International Students by Country of Citizenship

					Non-	
					Degree/	
Country	Ugrad	Master's	Doctorate	Exchange	Summer	Total
Australia		1				1
Bangladesh		1				1
Canada	5	18	2		4	29
Chile		1				1
China	12	284	33		5	334
Ecuador		1				1
Finland		1				1
France		3				3
Germany			1			1
Hong Kong		4				4
Iceland		2				2
India		47	6			53
Indonesia		2				2
Iran			2			2
Ireland		1				1
Italy			1			1
Jamaica			1			1
Japan	1	8				9
Macau	1				1	2
Mauritius		1				1
Mexico		4			1	5
Norway	1				1	2
Pakistan		1				1
Poland			2			2
Russia			1			1
Saudi Arabia	2					2
Serbia			1			1
Singapore	11				1	2
South Korea	5	11	5		2	23
Sri Lanka		1				1
Taiwan	1	24	5		1	31
Thailand	2				2	4
Turkey		1				1
Uganda			1			1
Ukraine		1				1
United Kingdom	2	1			1	4
Vietnam		1				1
Total	33	420	61	0	19	533

Colleges and Departments					
CFA	Ugrad	Master's	Doctorate	Exchange	Non- Degree/ Summer
Architectural & Building Sciences/Technology	4	3			
Architecture					2
Art	1	1			
Building Performance & Diagnostics			2		
Computational Design		2			
Design		1			
Design for Interactions		1			
Music	1	2			2
Music Performance		3			
Urban Design		1			

					Non- Degree/
СІТ	Ugrad	Master's	Doctorate	Exchange	Summer
Biomedical Engineering		11	1		
Chemical Engineering	1	3	3		
CIT Undeclared	7				7
Civil & Environmental Engineering	1	3	1		
Computational Design & Manufacturing		2			
Electrical & Computer Engineering	2	44	7		
Energy Science, Technology, & Policy		2			
Engineering & Public Policy		1			
Information Networking		8			
Information Security		6			
Information Technology - Information Security		3			
Materials Science & Engineering		2	3		
Mechanical Engineering	1	20	7		
Mobile & Internet of Things Engineering		5			
Software Engineering		23			
Total	12	133	22	0	7

Heinz College	Master's	Doctorate	Exchange	Degree/ Summer
Arts Management	2			<u> </u>
Business Intelligence & Data Analytics	17			
Entertainment Industry Management	3			
Health Care Analytics & Information Technology	4			
Information Security Policy & Management	2			
Information Systems Management	25			
Public Policy & Management	8			
Total	61	0	0	0

Dietrich College	Ugrad	Master's	Doctorate	Exchange	Degree/ Summer
Dietrich Undeclared	1				
History					1
Logic, Computation, & Methodology			1		
Neural Computation			1		
Second Language Acquisition			1		
Statistical Practice		10			
Statistics			1		
Total	1	10	4	0	1

Colleges and Departments (continued)

Total

MCS	Ugrad	Master's	Doctorate	Exchange	Non- Degree/ Summer
Biological Sciences			2		
Computational Biology		3			
Mathematical Sciences	3		2		
MCS Undeclared	2				2
Physics			1		
Total	5	3	5	0	2

					Non- Degree/
SCS	Ugrad	Master's	Doctorate	Exchange	Summer
Artificial Intelligence & Innovation		5			
Automated Science - Biological Experimentation		1			
Computational Biology	1				
Computational Data Science		22			
Computer Science	5	9	3		2
Computer Vision		5			
Educational Technology & Applied Learning Sciences		3			
Human-Computer Interaction		6	2		
Information Technology - Privacy Engineering		1			
Intelligent Information Systems		1			
Language & Information Technologies			1		
Language Technologies		6	6		
Machine Learning		14			
Robotic Systems Development		3			
Robotics		13	4		
Scalable Systems		7			
Societal Computing			1		
Software Engineering		11	5		
Total	6	97	22	0	2

Tepper	Ugrad	Master's	Doctorate	Exchange	Non- Degree/ Summer
Accounting			2		
Business Administration	3				3
Business Technologies			1		
Computational Finance		43			
Economics			2		
Finance			1		
Management Science		23			
Total	3	66	6	0	3

CMU	Ugrad	Master's	Doctorate	Exchange	Degree/ Summer
Entertainment Technology		22			
Integrated Innovation for Products & Services		5			
Software Management		9			
Total	0	36	0	0	0
Grand Total	33	420	61	0	19

New Undergraduate Students

Top 5 Programs

- 1. CIT Undeclared (7)
- 2. Computer Science (5)
- 3. Architectural & Building Sciences/Technology (4)
- 4. Business Administration (3)
- 4. Mathematical Sciences (3)

Top 5 Home Countries

- 1. China (12)
- 2. Canada (5)
- 2. South Koréa (5)
- 4. Saudi Arabia (2)
- 4. Thailand (2)
- 4. United Kingdom (2)

New Doctoral Students

Top 5 Programs

- 1. Electrical & Computer Engineering (7)
- 1. Mechanical Engineering (7)
- 3. Language Technologies (6)
- 4. Software Engineering (5)
- 5. Robotics (4)

Top 5 Home Countries

- 1. China (33)
- 2. India (6)
- 3. South Korea (5)
- 3. Taiwan (5)
- 5. Canada (2) 5. Iran (2)
- 5. Poland (2)

New Master's Students

Top 5 Programs

- 1. Electrical & Computer Engineering (44)
- 2. Computational Finance (43)
- 3. Information Systems Management (25)
- 4. Management Science (23)
- 4. Software Engineering (23)

Top 5 Home Countries

- 1. China (284)
- 2. India (47)
- 3. Taiwan (24)
- 4. Canada (18)
- 5. South Korea (11)

All New International Students

Top 5 Programs

- 1. Electrical & Computer Engineering (53)
- 2. Computational Finance (43)
- 3. Mechanical Engineering (28)
- 4. Information Systems Management (25)
- 5. Management Science (23)

Top 5 Home Countries

- 1. China (334)
- 2. India (53)
- 3. Taiwan (31)
- 4. Canada (29)
- 5. South Korea (23)

Notes:

- ♦ Statistics include special, non-degree summer programs, which are mainly Pre-College, Dalcroze and EMBA students. These were added beginning in M/F 06.
- ♦ Beginning in M/F 05, graduate students were separated by their educational levels of Master's or Doctorate rather than being grouped together.
- Students who have changed their academic level are not represented in these numbers.
- Students returning from a leave of absence are represented in these numbers.
- ♦ Interdisciplinary programs that are hosted by more than one College are listed under the college heading "CMU".

7