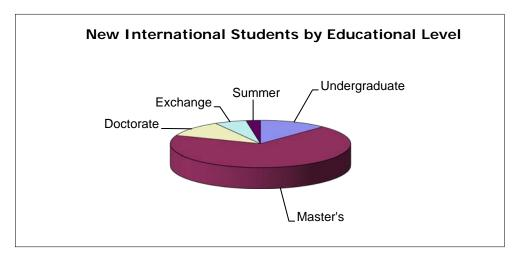
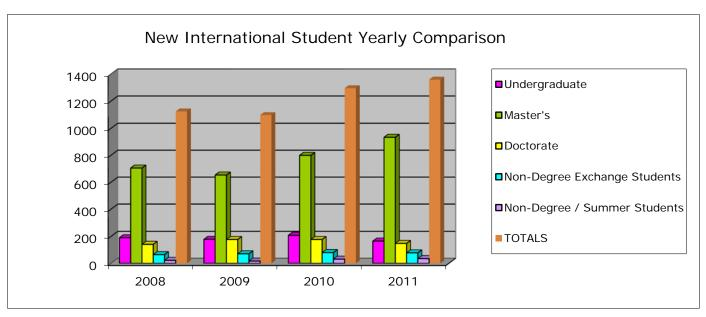
New International Students	Summer and F	all 2011
Undergraduate	165	12.1%
Master's	933	68.7%
Doctorate	148	10.9%
Exchange	78	5.7%
Non-Degree/Summer	35	2.6%
Total	1359	100.0%



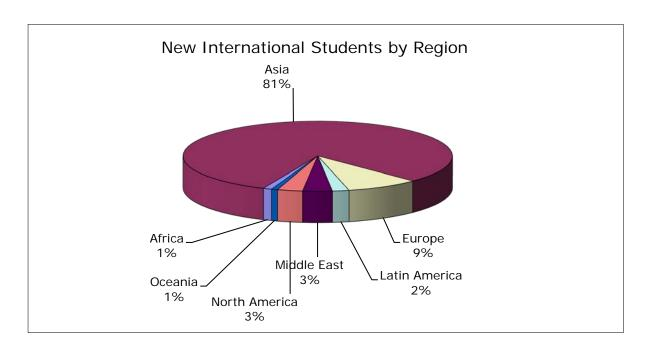
New International Student Comparison by Year

	2007	2008	2009	2010	2011	Change
Undergraduate	206	190	178	208	165	-26.1%
Master's	519	705	653	799	933	14.4%
Doctorate	140	141	177	177	148	-19.6%
Non-Degree Exchange Students	53	65	71	80	78	-2.6%
Non-Degree / Summer Students	63	22	17	31	35	11.4%
TOTALS	981	1123	1096	1295	1359	4.7%



New International Students by Region

	Undergrad	Master's	Doctorate	Exchange	Summer	Total
Africa	1	8	3	2		14
Asia	143	809	102	19	27	1100
Europe	7	54	25	27	5	118
Latin America	3	17	6		1	27
Middle East	1	21	3	23		48
North America	8	23	6	2	2	41
Oceania	2	1	3	4		10
Stateless				1		1
Total	165	933	148	78	35	1359



Primary Sources of Funding

	-3				Non-Degree/	
	Ugrad	Master's	Doctorate	Exchange	Summer	Total
Current/Future Employer		1				1
Home Govt or University	11	33	7	8		59
Personal & Family Funds	153	843	2	66	32	1096
Private Sponsor	1	49	1	4		55
U.S. College or University		7	138		3	148
Totals	165	933	148	78	35	1359

New International Students by Country of Citizenship

					Non-Degree/	
Country	Ugrad	Master's	Doctorate	Exchange	Summer	Total
Albania		1				1
Antigua & Barbuda		11				1
Armenia		1	11			2
Australia		2	1	1		4
Austria		1				1
Bahrain				2		2
Barbados		1				1
Belgium				1		1
Brazil	1	3	1			5
Brunei				1		1
Bulgeria		1				1
Canada	7	8	5		1	21
Chile		3	3			6
China	22	373	51	4	10	460
Colombia		3	1			4
Costa Rica	1	1				2
Czech Republic			1			1
Ecuador			1			1
Egypt		1	2	2		5
France		9		1		10
Germany		3	1	7		11
Ghana		1				1
Greece		3	3			6
Honduras		2				2
Hong Kong	2	5		1	1	9
Hungary		1			1	2
India	38	329	28	1	4	400
Indonesia	<u></u>	3		· .	<u> </u>	4
Iran	· · · · · · · · · · · · · · · · · · ·	2	2	3		7
Iraq				1		1
Israel		2	1	1		4
Italy		3	2	I		5
-		2				2
Jamaica	1	<u>2</u> 12		2	1	16
Japan	<u> </u>	12			<u> </u>	0
Jordan	1					
Kazakhstan	1	5				6
Kenya	F 7	2				2
Korea, South	57	31	8		6	102
Kuwait		1				1
Lebanon		2		3		5
Malaysia			11		11	2
Mexico	1	13	1	2	1	18
Morocco		1				1
Myanmar	11					1
Nepal		11	2			3
Netherlands		1	1	2		4
New Zealand	2		2	3		7
Nigeria	1	2	1			4
Norway	1	1		1		3
Oman				1		1
Pakistan		4		1		5
Peru		1			1	2
Poland					1	1
Portugal		10	5	2		17
Qatar				11		11
Romania			3	2		5
Russia		2	<u>3</u> 1	1	1	5
NGJSIG			<u> </u>	ı	ı	<u> </u>

					Non-Degree/	
Country	Ugrad	Master's	Doctorate	Exchange	Summer	Total
Saudi Arabia	1	9				10
Singapore	16	7	4	7	1	35
Sri Lanka		1	1			2
Stateless				1		1
Switzerland		10	1	9		20
Syria		1				1
Taiwan	1	31	4	2	2	40
Thailand	3	6	2			11
Trinidad & Tobago	1					1
Turkey	2	6	7		3	18
Uganda		1				1
United Kingdom	4	2		2		8
Uzbekistan		1				1
Venezuela		2				2
Vietnam		2				2
Total	165	933	148	78	35	1359

Colleges and Departments

					Non- Degree/
CFA	Ugrad	Master's	Doctorate	Exchange	Summer
Architecture	8	2		1	
Architecture-Engineering-Construction Management		3			
Art	4	1		4	
Building Performance and Diagnostics		1	1		
Costume Design		1			
Design	3			3	
Interaction Design		2			
Lighting Design		1			
Music	1				3
Music and Technology		3			
Music Composition		2			1
Performance		6			12
Production Technology and Management		1			
Scene Design		1			
Sustainable Design		4			
Tangible Interaction Design		1			
Urban Design		2			
Total	16	31	1	8	16

					Non-
					Degree/
CIT	Ugrad	Master's	Doctorate	Exchange	Summer
Biomedical Engineering		14	4		
Chemical Engineering	1	13	5	6	
Civil and Environmental Engineering	2	38	5	2	
Colloids, Polymers, and Surfaces		1			
Computational Design and Manufacturing		3			
Electrical and Computer Engineering	8	57	22	7	
Energy Science, Technology and Policy		11			
Engineering and Public Policy			9		
General CIT	54				
Information Networking		41			
Information Security Technology and Management		24			
Information Technology		31			
Materials Science and Engineering		19	5	1	
Mechanical Engineering	1	63	14	2	
Silicon Valley - Software Engineering		10			
Silicon Valley - Software Management		3			
Total	66	328	64	18	0

				Non- Degree/
Heinz	Master's	Doctorate	Exchange	Summer
Arts Management	9		2	
Biotechnology Management	5			
Entertainment Industry Management	2			
Health Care Policy and Management	2			
Information Security Policy and Management	8			
Information Systems Management	137	2	1	
Information Technology (IT Management)	1			
Public Management	5			
Public Policy and Management	38	3	4	5
Total	207	5	7	5

Colleges and Departments (continued)

					Non-
H&SS	Ugrad	Master's	Doctorate	Exchange	Degree/ Summer
Applied Second Language Acquisition		2			
Economics	6			1	
English				1	
General HSS	12				
History			1	1	
Information Systems	5			3	
Literary and Cultural Studies			1		
Logic, Computation, and Methodology		2	4		
Neural Computation			2		
Second Language Acquisition			1		
Social and Decision Sciences	1		1		
Statistical Practice		3			
Statistics	5		4		
Total	29	7	14	6	0

					Non- Degree/
MCS	Ugrad	Master's	Doctorate	Exchange	Summer
Biological Sciences			2		
Chemistry			13		
Computational Biology		6			
General MCS	18				
Mathematical Sciences	1		6	1	
Physics			6	1	
Total	19	6	27	2	0

					Non- Degree/
SCS	Ugrad	Master's	Doctorate	Exchange	Summer
Biotechnology Innovation and Computation		2			
Computational Biology			1		
Computer Science	24		7	7	
Human-Computer Interaction		29	2		
Institute for Software Research		64	2		
Language and Information Technologies			12		
Language Technologies		20			
Machine Learning			5		
Robotics		24	3		
Software Engineering		42	1		
Total	24	181	33	7	0

Tepper	Ugrad	Master's	Doctorate	Exchange	Degree/ Summer
Asset and Wealth Management		14			
Business Administration	10			5	
Computational Finance		54			
Economics			4		
Industrial Administration		54			
Total	10	122	4	5	0

CMU	Ugrad	Master's	Doctorate	Exchange	Non- Degree/ Summer
Entertainment Technology		46			
Integrated Product Development		5			
Pre-College					14
Qatar Business Administration				14	
Qatar Computer Science				7	
Qatar Information Systems				4	
Science and Humanities Scholars	1				
Total	1	51	0	25	14

New Undergraduate Students

Top 5 Programs

- 1. General CIT (54)
- 2. Computer Science (24)
- 3. General MCS (18)
- 4. General HSS (12)
- 5. Business Administration (10)

Top 5 Home Countries

- 1. South Korea (57)
- 2. India (38)
- 3. China (22)
- 4. Singapore (16)
- 5. Canada (7)

New Doctoral Students

Top 5 Programs

- 1. Electrical and Computer Engineering (22)
- 2. Mechanical Engineering (14)
- 3. Chemistry (13)
- 4. Language and Information Technologies (12)
- 5. Engineering and Public Policy (9)

Top 5 Countries

- 1. China (51)
- 2. India (28)
- 3. South Korea (8)
- 4. Turkey (7)
- 5. Canada (5)
- 5. Portugal (5)

All New International Students

Top 5 Programs

- 1. Information Systems Management (140)
- 2. Electrical and Computer Engineering (94)
- 3. Mechanical Engineering (80)
- 4. Institute for Software Research (66)
- 5. Computational Finance (54)
- 5. General CIT (54)
- 5. Industrial Administration (54)

Top 5 Countries

- 1. China (460)
- 2. India (400)
- 3. South Korea (102)
- 4. Taiwan (40)
- 5. Singapore (35)

New Master's Students

Top 5 Programs

- 1. Information Systems Management (137)
- 2. Institute for Software Research (64)
- 3. Mechanical Engineering (63)
- 4. Electrical and Computer Engineering (57)
- 5. Computational Finance (54)
- 5. Industrial Administration (54)

Top 5 Home Countries

- 1. China (373)
- 2. India (329)
- 3. South Korea (31)
- 3. Taiwan (31)
- 5. Mexico (13)

New Exchange Students

Top 5 Programs

- 1. Qatar Business Administration (14)
- 2. Computer Science (7)
- 2. Electrical and Computer Engineering (7)
- 2. Qatar Computer Science (7)
- 5. Chemical Engineering (6)

Top 5 Countries

- 1. Qatar (11)
- 2. Switzerland (9)
- 3. Germany (7)
- 3. Singapore (7)
- 5. China (4)

Notes:

- ♦ Statistics include special, non-degree summer programs, which are mainly Pre-College, Dalcroze and EMBA students. These were added beginning in M/F 06.
- ♦ Beginning in M/F 05, graduate students were separated by their educational levels of Master's or Doctorate rather than being grouped together.
- ♦ Students who have changed their academic level are not represented in these numbers.
- Students returning from a leave of absence are represented in these numbers.
- ♦ Interdisciplinary programs that are hosted by more than one College are listed under the college heading "CMU".

	2008	2009	2010	2011
Undergraduate	190	178	208	165
Master's	705	653	799	933
Doctorate	141	177	177	148
Non-Degree Exchange Students	65	71	80	78
Non-Degree / Summer Students	22	17	31	35
TOTALS	1123	1096	1295	1359