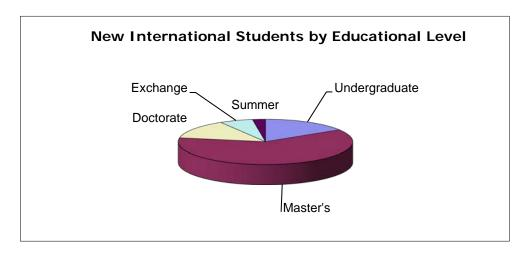
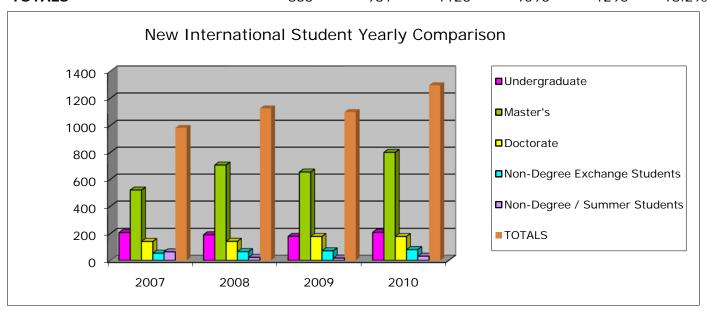
New International Students	Summer and Fall	2010
Undergraduate	208	16.1%
Master's	799	61.7%
Doctorate	177	13.7%
Exchange	80	6.2%
Non-Degree/Summer	31	2.4%
Total	1295	100.0%



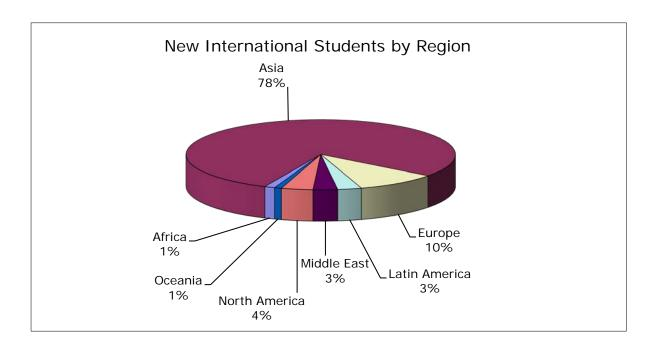
New International Student Comparison by Year

	2006	2007	2008	2009	2010	Change
Undergraduate	205	206	190	178	208	16.9%
Master's	431	519	705	653	799	22.4%
Doctorate	153	140	141	177	177	0.0%
Non-Degree Exchange Students	53	53	65	71	80	12.7%
Non-Degree / Summer Students	21	63	22	17	31	82.4%
TOTALS	863	981	1123	1096	1295	18.2%



New International Students by Region

	Undergrad	Master's	Doctorate	Exchange	Summer	Total
Africa	1	12	2	1	0	16
Asia	182	677	109	31	19	1018
Europe	4	49	36	33	4	126
Latin America	2	22	12	0	1	37
Middle East	3	15	9	11	0	38
North America	12	23	8	1	5	49
Oceania	4	1	1	3	2	11
Total	208	799	177	80	31	1295



Primary Sources of Funding

					Non-Degree/	
	Ugrad	Master's	Doctorate	Exchange	Summer	Total
Current/Future Employer	0	4	1	0	0	5
Home Govt or University	10	24	7	16	0	57
Personal & Family Funds	193	732	13	64	27	1029
Private Sponsor	4	23	5	0	0	32
U.S. College or University	1	16	151	0	4	172
Totals	208	799	177	80	31	1295

New International Students by Country of Citizenship

Country Ugrad Master's Doctorate Exchange Summer Tot Argentina 2 2 2 7 Armenia 1 1 2 2 7 Australia 1 1 2 2 7 Azerbaijan 1 1 3 1 5 Bangladesh 1 3 1 5 6 Bolivia 1 2 1 8 2 1 8 2 1 3 1						Non-Degree/	
Armenia		Ugrad	Master's	Doctorate	Exchange		Total
Australia 1 1 1 1 2 2 2 7 7 Azerbaijan 1 1 1 1 2 2 2 7 7 Azerbaijan 1 1 1 1 1 1 2 2 2 7 7 Azerbaijan 1 1 1 1 1 1 1 1 1 1 1 1 1 1 1 1 1 1 1			2				
Azerbaijan 1							
Bahralan		1	1	1	2	2	7
Bangladesh	Azerbaijan		1				1
Bolvila Brazequvina 2 2 2 2 2 2 2 2 2 2 3 3 3 1 3 3 4 4 3 3 4 4 3 3 4 4 3 3 3 4 4 3 3 3 4 3 3 4 4 3 3 3 4 3 3 4 4 3 3 3 4 3 3 4 3 3 3 4 3 3 3 4 3	Bahrain			1			1
Bolvila 1	Bangladesh	1		3	1		5
Bosnia & Herzegovina		1					1
Brazil 1 5 6 6 8 10 1 1 1 1 1 1 1 1 1 1 1 1 1 1 1 1 1	Bosnia & Herzegovina			2			
Bulgeria	Brazil		1				
Canada 11 15 7 5 38 Chile 5 2 1 8 China 41 261 51 4 4 36 China 41 261 51 4 4 36 Colombia 6 4 10 1							
Chile 5 2 1 8 Colina 41 261 51 4 4 36 Colombia 6 4 10 Dominican Republic 1 1 1 5 Egypt 3 1 1 5 Finland 1 1 5 5 Finland 1 1 1 5 Finland 2 1 1 1 1 France 1 3 1 4 9 9 Germany 6 2 6 14 9 9 2 6 14 1 1 1 1 1 1 1 1 1 1		11		7			
China 41 261 51 4 4 36* Colombia 6 4 10 Dominican Republic 1 1 1 1 Egypt 3 1 1 5 1		11					
Colombia 6 4 10 Dominican Republic 1 1 1 Egypt 3 1 1 5 Finland 1 1 1 1 Finland 1 3 1 4 9 Germany 6 2 6 14 9 Germany 6 2 6 14 9 Ghana 2 2 2 2 2 Greece 5 3 8 8 8 Hong Kong 5 1 7 1 7 1 1 7 1 1 7 1 1 7 1 1 7 1		4.4					
Dominican Republic		41			4	4	
Egypt 3 1 1 5 Finland 1 3 1 4 9 Germany 6 2 6 14 Ghana 2 2 2 Greece 5 3 8 8 Hong Kong 5 1 1 7 Hungary 1 1 7 1 India 29 313 28 7 1 37 Indonesia 2 4 1 7 1 1 7 Indonesia 2 4 1 1 7 1 37 1 1 7 1				4			
Finland 1 1 4 9 Germany 6 2 6 14 Ghana 2 2 8 Greece 5 3 8 Hong Kong 5 1 1 7 Hungary 1 1 7 1 India 29 313 28 7 1 37 Iran 2 4 1 1 6 Iraq 1 1 1 1 1 Iraq 1 1 1 1 1 Jamaica 1 1 1 1 1 1							
France 1 3 1 4 9 Germany 6 2 6 14 Ghana 2 2 2 Greece 5 3 8 Hong Kong 5 1 1 7 Hungary 1 1 7 1 7 Hungary 1 1 7 1 37 India 29 313 28 7 1 37 India 29 313 28 7 1 37 India 29 313 28 7 1 37 Iraq 2 4 1 6 1 37 1 6 1 1 6 1 1 1 6 1			3	1			
Germany 6 2 6 14 Ghana 2 8 8 Greece 5 3 8 Hong Kong 5 1 1 7 Hungary 1 - 1 7 India 29 313 28 7 1 37 Iraq 1 2 3 1 6 1 Iraq 1 3 3 1 1 6 1	Finland				1		1
Germany 6 2 6 14 Ghana 2 8 8 Greece 5 3 8 Hong Kong 5 1 1 7 Hungary 1 1 7 1 India 29 313 28 7 1 37 Iraq 1 2 3 1 6 1 Iraq 1 3 3 1 1 6 1 Iraq 1 1 3 3 1 8 1 1 1 1 1 1 1 1 1 1 1 1 1 1 1 1 1 1 1	France	1	3	1	4		9
Ghana 2 Greece 5 3 8 Hong Kong 5 1 1 7 Hungary 1 - 1 7 Hungary 1 - 1 37 India 29 313 28 7 1 37 India 29 313 28 7 1 37 Iran 2 4 - 1 7 1 Iran 2 4 - 1 7 1 7 1				2	6		14
Greece 5 3 8 Hong Kong 5 1 1 7 Hungary 1 1 37 India 29 313 28 7 1 37 India 29 313 28 7 1 37 Iran 2 4 1 7 1 7 Iran 2 3 1 6 6 Iraq 1 1 1 1 1 Ireland 1					-		
Hong Kong				3			
Hungary		5		<u> </u>		1	
India 29 313 28 7 1 37/1 Indonesia 2 4 1 7 Iran 2 3 1 6 Iraq 1 1 1 1 Ireland 1 1 1 1 1 Israel 1 3 3 1 8 1 1 1 1 1 1 1 1 1 1 1 1 1 1 1 1 3 5 5 3 2 1 1 3 5 5 3 2 1 1 3 4 1 1 2 1 1 2 1 1 2 1 1 2 1 1 3 4 1 1 2 1 1 3 4 1 1 2 1 1 1 1 1 1 1 1		<u> </u>				<u> </u>	
Indonesia 2							
Iraq 2 3 1 6 Iraq 1 1 1 Ireland 1 1 1 Israel 1 3 3 1 8 Italy 1 1 3 5 Jamaica 1 - 1 1 Japan 1 9 2 3 2 17 Jordan 1 9 2 3 2 17 Jordan 1 1 1 1 1 1 Kazakhstan 2 1 1 1 2 17 17 12 2 17 17 12 2 1 1 1 2 1				28	/		
Iraq 1 1 1 Ireland 1 1 1 Israel 1 3 3 1 8 Italy 1 1 3 5 Jamaica 1 - - 1 Japan 1 9 2 3 2 17 Jordan 1 9 2 3 2 17 Jordan 1 1 - - 1 1 Kenya 1 1 1 2 2 1 3 3 1 7 12: Kosovo 1 1 1 3 1 7 12: Kosovo 1 1 1 3 1 1 1 1 1 3 1		2				1	
Treland	Iran		2	3			
Israel	Iraq				1		1
Italy 1 1 3 5 Jamaica 1	Ireland				1		1
Jamaica 1 9 2 3 2 17 Jordan 1 9 2 3 2 17 Jordan 1 1 1 1 3 Kenya 1 1 1 2 2 Korea, South 72 29 13 1 7 122 Kosovo 1 1 1 3 1 7 122 Kosovo 1 1 1 1 3 1 1 1 3 1 1 1 3 1 1 1 3 1 1 1 3 1 <	Israel	1	3	3	1		8
Jamaica 1 9 2 3 2 17 Jordan 1 9 2 3 2 17 Jordan 1 1 1 1 3 Kenya 1 1 1 2 2 Korea, South 72 29 13 1 7 122 Kosovo 1 1 1 3 1 7 122 Kosovo 1 1 1 1 3 1 1 1 3 1 1 1 3 1 1 1 3 1 1 1 3 1 <		1			3		
Japan 1 9 2 3 2 17 Jordan 1 1 1 1 1 3 3 3 4 1 1 3 3 3 4 3 3 4 4 1 2 2 4 3 3 1 7 122 29 13 1 7 122 2 13 1 7 122 2 13 1 7 122 2 13 1 7 122 2 12 1 1 2 2 2 1<					-		
Jordan		1		2	3	2	
Kazakhstan 2 1 3 Kenya 1 1 2 Korea, South 72 29 13 1 7 122 Kosovo 1 1 1 3 1 7 122 Kosovo 1 1 1 3 3 1 1 3 Macau 1 1 1 3 3 1 1 1 1 Macedonia 1		<u> </u>			<u> </u>		
Kenya 1 1 2 Korea, South 72 29 13 1 7 122 Kosovo 1 </td <td></td> <td>ີ</td> <td></td> <td></td> <td></td> <td></td> <td></td>		ີ					
Korea, South 72 29 13 1 7 122 Kosovo 1 1 1 1 1 Lebanon 1 1 1 3 Macau 1 1 1 3 Macau 1 1 1 1 Macedonia 1 1 1 1 Malaysia 7 3 1 1 1 Malaysia 7 3 1 1 1 Mexico 1 5 1 1 1 8 Netherlands 1 5 1 1 3 4 Netherlands 1 1 3 4 4 Netherlands 1 1 3 4 New Zealand 3 1 1 4 Nicaragua 1 3 4 1 Norway 1 1 1 1 4				1			
Kosovo 1 1 Lebanon 1 1 3 Macau 1 1 1 Macedonia 1 1 1 Malaysia 7 3 1 1 12 Maldives 1 1 1 1 12 Mexico 1 5 1 1 8 Netherlands 1 1 3 4 New Zealand 3 4 New Zealand 3 4 New Zealand 3 4 1 4 Nicaragua 1 1 4 Nicaragua 1 1 4 Nicaragua 1 1 4 Nicaragua 1 1 1 4 Nicaragua 1 1 4 1 1 4 1 1 1 4 1 1 4 1 1 1 4 1 1 1 1 1 1 1 1 1 1 <td< td=""><td></td><td></td><td></td><td></td><td></td><td></td><td></td></td<>							
Lebanon 1 1 1 3 Macau 1 1 1 Macedonia 1 1 1 Malaysia 7 3 1 1 1 Maldives 1		/2		13	1	/	
Macau 1 1 Macedonia 1 1 Malaysia 7 3 1 1 12 Maldives 1 5 1 1 8 Mexico 1 5 1 1 8 Netherlands 1 3 4 New Zealand 3 1 4 Nicaragua 1 1 4 Nicaragua 1 3 4 Norway 1 1 1 Pakistan 1 1 1 1 Panama 2 2 2 Peru 3 1 4 Philippines 1 1 1 3 Qatar 2 5 7 Romania 1 1 1 1 Russia 2 2 2 2							
Macedonia 1 1 Malaysia 7 3 1 1 12 Maldives 1 1 1 1 1 1 1 1 1 1 1 1 1 1 1 1 1 1 1 3 4 4 New Zealand 3 1 4 4 New Zealand 3 1 4 4 New Zealand 1 1 4 4 1 1 4 4 1 1 4 4 1 1 4 4 1 1 4 4 1		1			1		
Malaysia 7 3 1 1 12 Maldives 1 5 1 1 8 Netherlands 1 5 1 1 3 4 New Zealand 3 1 4 4 Nicaragua 1 1 1 1 1 Nigeria 1 3 4 4 4 4 4 4 9 1 1 1 1 1 1 4 4 1 1 1 1 1 1 4	Macau		1				1
Maldives 1 1 Mexico 1 5 1 1 8 Netherlands 1 3 4 New Zealand 3 1 4 Nicaragua 1 1 1 Nigeria 1 3 4 Norway 1 1 1 Pakistan 1 1 1 1 Panama 2 2 2 Peru 3 1 4 4 Philippines 1 1 1 3 3 Portugal 11 10 2 2 2 Qatar 2 5 7 Romania 1 1 1 1 Russia 2 2 2	Macedonia				1		1
Maldives 1 1 Mexico 1 5 1 1 8 Netherlands 1 3 4 New Zealand 3 1 4 Nicaragua 1 1 1 Nigeria 1 3 4 Norway 1 1 1 Pakistan 1 1 1 1 Panama 2 2 2 Peru 3 1 4 4 Philippines 1 1 1 3 3 Portugal 11 10 2 2 2 Qatar 2 5 7 Romania 1 1 1 1 Russia 2 2 2	Malaysia	7	3	<u> </u>	1	1	12
Mexico 1 5 1 1 8 Netherlands 1 3 4 New Zealand 3 1 4 Nicaragua 1 1 1 Nigeria 1 3 4 Norway 1 1 1 1 Pakistan 1 1 1 1 4 Panama 2 2 2 Peru 3 1 4 4 Philippines 1 1 1 3 3 Portugal 11 10 2 2 2 Qatar 2 5 7 Romania 1 1 1 1 Russia 2 2 2							
Netherlands 1 3 4 New Zealand 3 1 4 Nicaragua 1 1 1 Nigeria 1 3 4 Norway 1 1 1 Pakistan 1 1 1 1 Panama 2 2 2 Peru 3 1 4 4 Philippines 1 1 1 3 3 Portugal 11 10 2 23 Qatar 2 5 7 Romania 1 1 1 Russia 2 2 2		1		1	1		
New Zealand 3 1 4 Nicaragua 1 1 Nigeria 1 3 4 Norway 1 1 1 Pakistan 1 1 1 1 Panama 2 2 2 Peru 3 1 4 4 Philippines 1 1 1 3 3 Portugal 11 10 2 2 2 Qatar 2 5 7 Romania 1 1 1 1 Russia 2 2 2		· ·	<u>~</u>				
Nicaragua 1 1 Nigeria 1 3 4 Norway 1 1 1 Pakistan 1 1 1 1 4 Panama 2 2 2 2 2 2 2 2 2 2 2 3 1 1 1 1 1 1 1 1 3 3 1 4 4 4 Philippines 1 1 1 1 3 3 1 1 1 3 3 1 1 1 1 3 3 1 2 2 2 2		2					
Nigeria 1 3 4 Norway 1 1 1 Pakistan 1 1 1 1 4 Panama 2 2 2 2 2 2 2 2 2 2 2 3 1 1 1 1 1 3 3 1 1 1 3 3 1 1 1 3 3 1 1 1 3 1 1 1 1 3 1 2 2 2 2 2 <		<u> </u>	1		I		
Norway 1 1 Pakistan 1 1 1 1 4 Panama 2 2 2 2 2 2 2 2 2 2 2 3 1 1 1 1 1 1 3 3 1 1 1 3 3 1 1 1 3 3 1 1 1 3 1 1 1 1 3 1 2 2 2 2 2 2 2 2 2 2 2		4					
Pakistan 1 1 1 1 4 Panama 2 2 Peru 3 1 4 Philippines 1 1 1 3 Portugal 11 10 2 23 Qatar 2 5 7 Romania 1 1 1 Russia 2 2		<u> </u>					
Panama 2 2 Peru 3 1 4 Philippines 1 1 1 3 Portugal 11 10 2 23 Qatar 2 5 7 Romania 1 1 1 Russia 2 2 2							
Peru 3 1 4 Philippines 1 1 1 3 Portugal 11 10 2 23 Qatar 2 5 7 Romania 1 1 1 Russia 2 2 2		1		1	1		
Philippines 1 1 1 3 Portugal 11 10 2 23 Qatar 2 5 7 Romania 1 1 1 Russia 2 2 2							
Philippines 1 1 1 3 Portugal 11 10 2 23 Qatar 2 5 7 Romania 1 1 Russia 2 2							
Portugal 11 10 2 23 Qatar 2 5 7 Romania 1 1 1 Russia 2 2 2		1	1	1			3
Qatar 2 5 7 Romania 1 1 Russia 2 2					2		
Romania 1 1 Russia 2 2							
Russia 2 2							
				າ	I		
rwanua i 1			1				
	kwanua		I				1

					Non-Degree/	
Country	Ugrad	Master's	Doctorate	Exchange	Summer	Total
Saint Kitts & Nevis	-	1				1
Saint Vincent & The Gre	nadines	1				1
Saudi Arabia		5	1			6
Serbia				1		1
Singapore	13	1	2	11		27
Slovakia			1			1
Spain		5	1		2	8
Sri Lanka		1		1		2
Sudan		1				1
Sweden			2			2
Switzerland	1			8		9
Syria				1		1
Taiwan	4	33	3	2	1	43
Thailand	3	16	1		1	21
Turkey	1	12	10		1	24
Uganda		1				1
Ukraine				1		1
United Kingdom	1	2	1	1	1	6
Venezuela	1	3				4
Vietnam		1	2			3
Total	208	799	177	80	31	1295

Colleges and Departments

					Non-
CFA	Ugrad	Master's	Doctorate	Exchange	Degree/ Summer
Architecture	15	1		1	
Architecture-Engineering-Construction Management		6			
Art	2	1		4	
Building Performance and Diagnostics			1		
Collaborative Piano		1			
Communication Planning and Information Design		1			
Composition		2			
Computational Design			1		
Conducting		1			
Costume Design		2			
Design	5			2	
Drama	1			1	
Interaction Design		2			
Music	2	1			21
Performance		12			
Scene Design		1			
Sustainable Design		4			
Tangible Interaction Design		1			
Urban Design		4			
Total	25	40	2	8	21

					Non- Degree/
CIT	Ugrad	Master's	Doctorate	Exchange	Summer
Biomedical Engineering		6	2		
Chemical Engineering	2	18	5	8	
Civil and Environmental Engineering	1	42	4	3	
Electrical and Computer Engineering	4	68	33	5	
Energy Science, Technology and Policy		5			
Engineering and Public Policy			16		
General CIT	64				
Information Networking		45			
Information Security Technology and Management		9			
Information Technology		27			
Materials Science and Engineering		2	7	1	
Mechanical Engineering	1	36	8	1	<u> </u>
Silicon Valley - Software Engineering		13			
Total	72	271	75	18	0

Heinz	Master's	Doctorate	Exchange	Non- Degree/ Summer
Arts Management	12		5	
Biotechnology Management	6			
Entertainment Industry Management	6			
Health Care Policy and Management	4			
Information Security Policy and Management	4			
Public Management	6			
Public Policy and Management	26	2	7	
Total	64	2	12	0

Colleges and Departments (continued)

H&SS	Ugrad	Master's	Doctorate	Exchange	Non- Degree/ Summer
	<u> </u>	iviasters	Doctorate	Exchange	Summer
Economics	8				
English		2		3	
General HSS	12				
History	1				
Humanities	1				
Information Systems	10			8	
Neural Computation			1		
Philosophy		4	1		
Psychology			1		
Social and Decision Sciences	1		1	1	
Statistics		2	6		
Total	33	8	10	12	0

MCS	Ugrad	Master's	Doctorate	Exchange	Non- Degree/ Summer
Biological Sciences	_		9		
Chemistry	2		10		
Computational Biology		7	<u> </u>		
General MCS	21				
Mathematical Sciences	1		8		
Physics			10	3	
Total	24	7	37	3	0

Harad	Mastaris	Doctorato	Evokongo	Degree/ Summer
Ugrad	wasters	Doctorate	Exchange	Summer
		3		
25	1	16	9	
	21	2		
	69			
		1		
	13			
		2		
	5	8		
	13	2		
25	122	34	9	0
		25 1 21 69 13 5 13	3 25 1 16 21 2 69 1 13 2 5 8 13 2	3 25 1 16 9 21 2 69 1 13 2 5 8 13 2

Tepper	Ugrad	Master's	Doctorate	Exchange	Non- Degree/ Summer
Business Administration	24			5	
Computational Finance		56			
Economics			3		
Industrial Administration		61	12		
Manufacturing and Operations Systems			1		
Operations Management and Manufacturing			1		
Total	24	117	17	5	

СМИ	Ugrad	Master's	Doctorate	Exchange	Non- Degree/ Summer
Entertainment Technology		29			
Information Systems Management		138		1	
Pre-College					10
Product Development		3			
Qatar Business Administration				9	
Qatar Computer Science				2	
Qatar Information Systems				3	
Science and Humanities Scholars	5				
Total	5	170	0	15	10

New Undergraduate Students

Top 5 Programs

- 1. General CIT (64)
- 2. Computer Science (25)
- 3. Business Administration (24)
- 4. General MCS (21)
- 5. Architecture (15)

Top 5 Home Countries

- 1. South Korea (72)
- 2. China (41)
- 3. India (29)
- 4. Singapore (13)
- 5. Canada (11)

New Doctoral Students

Top 5 Programs

- 1. Electrical and Computer Engineering (33)
- 2. Computer Science (16)
- 2. Engineering and Public Policy (16)
- 3. Industrial Administration (12)
- 4. Chemistry (10)
- 4. Physics (10)

Top 5 Countries

- 1. China (51)
- 2. India (28)
- 3. South Korea (13)
- 4. Portugal (10)
- 4. Turkey (10)

All New International Students

Top 5 Programs

- 1. Information Systems Management (139)
- 2. Electrical and Computer Engineering (110)
- 3. Industrial Administration (73)
- 4. Information Technology (69)
- 5. General CIT (64)

Top 5 Countries

- 1. India (378)
- 2. China (361)
- 3. South Korea (122)
- 4. Taiwan (43)
- 5. Canada (38)

New Master's Students

Top 5 Programs

- 1. Information Systems Management (138)
- 2. Information Technology (69)
- 3. Electrical and Computer Engineering (68)
- 4. Industrial Administration (61)
- 4. Information Networking (45)

Top 5 Home Countries

- 1. India (313)
- 2. China (261)
- 3. Taiwan (33)
- 4. South Korea (29)
- 5. Thailand (16)

New Exchange Students

Top 5 Programs

- 1. Computer Science (9)
- 1. Qatar Business Administration (9)
- 2. Chemical Engineering (8)
- 2. Information Systems (8)
- 3. Public Policy and Management (7)

Top 5 Countries

- 1. Singapore (11)
- 2. Switzerland (8)
- 3. India (7)
- 4. Germany (6)
- 5. Qatar (5)

Notes:

- ♦ Statistics include special, non-degree summer programs, which are mainly Pre-College, Dalcroze and EMBA students. These were added beginning in M/F 06.
- ♦ Beginning in M/F 05, graduate students were separated by their educational levels of Master's or Doctorate rather than being grouped together.
- ♦ Students who have changed their academic level are not represented in these numbers.
- Students returning from a leave of absence are represented in these numbers.
- ♦ Interdisciplinary programs that are hosted by more than one College are listed under the college heading "CMU".

	2007	2008	2009	2010
Undergraduate	206	190	178	208
Master's	519	705	653	799
Doctorate	140	141	177	177
Non-Degree Exchange Students	53	65	71	80
Non-Degree / Summer Students	63	22	17	31
TOTALS	981	1123	1096	1295