
Modular Arm Puzzle Mat

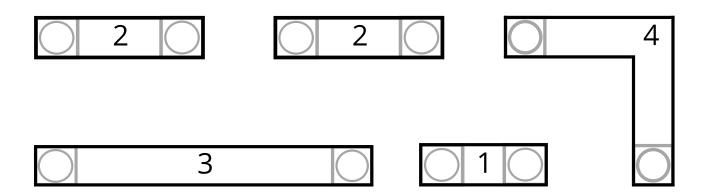


College of Engineering

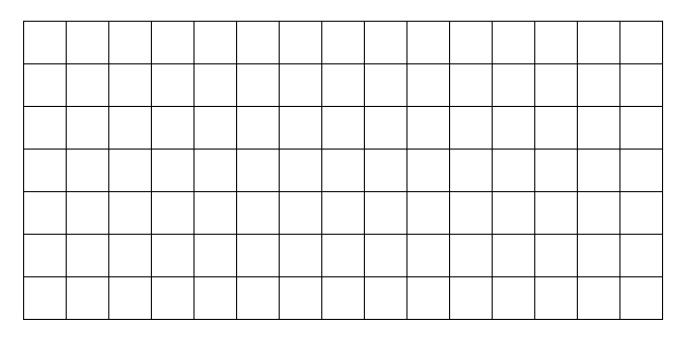
Modular Arm Puzzle Mat

Directions:

Color parts if desired, then cut out the five modular arm parts around the outer perimeter.



Optional: Use the grid below to design your own obstacles and modular arm parts, color them if desired, then cut them out.



Carnegie Mellon University Leonard Gelfand Center + College of Engineering